



International Journal of Current Research Vol. 9, Issue, 03, pp.48264-48269, March, 2017

RESEARCH ARTICLE

FLOWERING, POLLINATION AND FRUITING OF SOME INTRODUCED OLIVE CULTIVARS IN AL-JOUF REGION

*,1Bassam Alowaiesh and 2Muhammad Harhash

¹Olive Research Unit, Camel and Range Research Center Sakaka, Al Jouf, Saudi Arabia ²School of Plant Biology, The University of Alescandria, Crawley, Egypt

ARTICLE INFO

Article History:

Received 12th December, 2016 Received in revised form 09th January, 2017 Accepted 15th February, 2017 Published online 31st March, 2017

Key words:

Olea europaea, Pollination, Fruit set, Fruit growth, Fruit moisture, Olive oil percentage, Tree yield, Olive cultivars in Saudi Arabia.

Abbreviations:

cv-Cultivar; KSA- Kingdom of Saudi Arabia; FW- Fruit growth; WAFS-Week After the Fruit Set.

ABSTRACT

Background: The expansion of the olive cultivation resulted in the north of the Kingdom of Saudi Arabia (KSA) to import many cultivars from several countries and planted, which requires the study of the impact of environmental conditions on these cultivars and their success.

Materials and Methods: The present study was carried out during 2004 and 2005 growing seasons on five olive cultivars (*Olea europea* L.). The aim of this study was to evaluative the important olive cultivars introduced recently for cultivation in the North Kingdom of Saudi Arabia. These cultivars are Manzanilla, K18, Sourani, Nabali and Picual growing in the project of the Al-Jouf Agricultural Development Company in Bosita, Ten trees (as a replicates) were selected of similar size and age (about 10 years) from each cultivar. The tested trees received the same agro-technical practices adopted in this district. The following characteristics were studied: flowering and fruiting the results of the study show that the species differed among themselves in a lot of floral traits and fruiting.

Results: cv. Picual was an outstanding first qualities crop (fruits, oil) for the tree with the qualities of a good fruiting making it the best cultivars for the extraction of oil as well as excellence cv. Manzanilla qualities of fruits and this makes it even better for dual-purpose items and was a cv. Sourani best by the oil in the fruit so it is recommended to these three cultivars of superiority over the rest of the cultivars, it can also take advantage of the cultivars of k18 and indifferent of Nabali for pickling.

Copyright©2017, Bassam Alowaiesh and Muhammad Harhash. This is an open access article distributed under the Creative Commons Attribution License, which permits unrestricted use, distribution, and reproduction in any medium, provided the original work is properly cited.

Citation: Bassam Alowaiesh and Muhammad Harhash, 2017. "Flowering, pollination and fruiting of some introduced olive cultivars in Al-Jouf region", *International Journal of Current Research*, 9, (03), 48264-48269.

INTRODUCTION

Olive was known in northern Saudi Arabia (KSA) Aljouf region of in the history where olive cultivation in Domat aljandal in the thirteenth century and was King Ekidur bin Abdul Malik has brought it from Hirra (Iraq) to Aljouf l in the first years of prophet Muhammad immigration, in recent years has been a significant expansion in olive cultivation in north KSA where appropriate environmental conditions in Aljouf, Tabuk and Hail regions and this expansion as a result of the interest of companies and major projects and farmers in this blessed tree and they have been done some of the seminars for olive and hosting experts and specialists with the government support which led to import and cultivated of a number of table olive and oil cultivars or dual-purpose, Despite the amount of flowers that olive tree gives are enough to produce a good crop, but that many of the orchards drop in the fruit set and fail to provide a commercial crop, where the temperatures

*Corresponding author: Bassam Alowaiesh,

Olive Research Unit, Camel and Range Research Center Sakaka, Al Jouf, Saudi Arabia.

requirements affect during the growing season at the date of the blossoms, consistency, sex ratio of the flowers, the formation and germination of pollen, the occurrence of fertilization, the proportion of the fruit set and the crop (Griggs et al., 1975; Martin, 1990; Martin, 1994) However, due to the lack of previous studies on the olive cultivars introduced in the north of KSA The current experiment was conducted to find out the flowering, pollination and fruiting of some introduced olive cultivars in Al-Jouf region. Olive flowers either perfect or male flowers and this ratio influence by cultivar and season, Despite the amount of flowers is enough to produce a good crop even if the fruit set only 5% of them, However, various of olive groves has drop of the fruit set percentage and fail to give a commercial crop only when cross pollination between cultivars of olive cultivars also differ in floral dates, fruit set, fruit measurements, even fruit maturity, fruit moisture, oil content on fresh basis and dry weight and quantity of the crop (Besnard et al., 2000). The date of flowering in olive trees is variable as a result of cultivar and climatic conditions, and one year to another of the same cultivar depend of spring temperatures, if it is cold and wet the full flowering delayed to the first of June. However, if the temperature is high in the month of April and May, the flowering rapidly completed in the first of May. (Fouad *et al.*, 1992 a; Hassan, 1996; Hassan, 2000; Ghieth, 2003), And the number of flowers in inflorescence is ranging between 8-25 flower, depending on the environmental conditions, cultivars and nutrient condition of the tree, (Martin, 1990; Martin, 1994). Sex expression ratio of perfect flowers also differ from cultivar to another and ranged from 24.26% to 67.27%, (Eassa, 1993; Laz, 1993). Furthermore, (Hussein *et al.*, 1999) found the highest proportion of perfect flower was between 86-96% in the cultivars of Koratina, Nabali Mohsen, Nabali saadah Bischolin, and the lowest ratio was between 52-58% in cultivars of Karadalia and Konservollaa.

The phenomenon of incompatibility be clear in some olive cultivars and affect a lot of the fruit set proportion, where (Rallo et al., 1990) studied this phenomenon on three cultivars of Murayolo, Manzanilla and Frantoio where they found the phenomenon of incompatibility, and when they did cross pollination for the same cultivars were gave the best ratio of fruit set. Another study, also conducted on some cultivars and was found in female sterility, including cultivar of Manzanillo, and it has overcome this problem by cross pollination, (Cuevas and Rallo, 1990). As well as a study has shown the low proportion of the fruit set due to the phenomenon of flower male sterility (Besnard et al., 2000). Also, the study of (EL-Wakil et al., 2001) has shown the self sterility in the five cultivars of olives and found some chromosomal abnormalities during Meiosis division and this illustrates one causes of olive flower sterility. However, It was found that the proportion of fruit set between 1.01% in cv. Karonaki to 6.83% In cv. Frantoio, (Marco et al., 1990; Androulakis and Loupassaki, 1990)

The olive fruit growth has followed three phases, initially fruit growth is rapid followed by slow growth period which is pit hardening, then the growth of fruit has rapid and the fruit color has been changed from green to bluish, and this growth period from 26 to 28 WAFS (Ghieth, 2003; Hussein, 1999b), Olive fruits parameters are influenced by region in terms of size, weight, dimensions and seed weight in addition to the content of the fruit of the oil and water and were an inverse relationship between them. Moreover ranging fruit weight from 12 to 2 gm and length from 0.6 to 3.52- cm and weight of seed ranges from 0.25 to 0.95 gm due to the cultivars (EL-Wakil et al., 2000; Trigui, 1996; Lababidi, 1991; Fouad et al., 1992 b). Pulp ratio varies from cultivar to another as well as by location and the highest cultivar of fruit weight was the same of the highest cultivar of pulp ratio which ranging from 80.1 to 85.2% (Laz, 1993; Hassan, 1996; Hussein et al., 1999)

Also, (Fouad *et al.*, 1992 b) has found wide variations of fruit oil content basis of fresh weight which increased with the development of fruit growth up to reach to the fruit stage of black color, and fruit oil content ranged from 5.15% in cv. Toffahi to 26.4% in cv. Kronaki, (Laz, 1993) and the stability of oil proportion was proof of maturity completed, As well as (Ghieth, 2003) found that the oil ratios on a dry weight basis it was clearly different between studied cultivars for two seasons and was the highest in cv. Koratina 62.9% and was the lowest was cv. Nabali saadah 39.15%. Olive fruit moisture proportion was be different in 35 cultivars and was an average from 63.28% to 61.54% (Fouad *et al.*, 1992 b). In addition, (Martin, 1994) found the highest fruit moisture proportion in cv. Nabali Mohsen 65.8% and the lowest in Bischolin 44.9%, and it found

there were differences in the productivity of the crop, depending on the cultivar and the best were cvs. Konservollaa and Tanche and the lowest were cvs. Sourani and Julat. (Maracchi *et al.*, 1994) has a illustrated a relationship between rainfall rate and the summer heat and the amount of production of olive fruit. This study aims to evaluate flowering, pollination, fruiting, oil content, yield and to determine the degree of optimal harvest date of major cultivars introduced under the new environment conditions in Aljouf region.

MATERIALS AND METHODS

This study was conducted on five cultivars of olive trees (Manzanillo, Picual, Sourani, Nabali, K18) introduced from Spain, Syria, Jordan respectively and growing aged 8-10 years, at distances of 7×7 in successive seasons in 2004 and 2005 in project of Jouf Agricultural development company in the region of Aljouf, which located west of Sakaka city about 200 kilometers. Ten trees were considered as an experimental unit of each cultivar under same agricultural practices and has been the studied of the following characteristics.

Flowering

Beginning of flowering It has been scheduled by monitoring inflorescences continuously then determined full bloom (when 75% of the open flowers), Density of flowering has estimated by meter and number of flowers on inflorescences has accounted from along the five branches as range for 50 in inflorescences of the tree. The ratio of perfect flowers, has been calculated the number of full flower from 50 inflorescences on each 10 trees for each cultivar (replicates) and then the average sex ratio has recorded.

Sex ratio full of flowers = number of full floral / total number of flowers \times 100

The germination of pollen has been accounted by collecting pollen five inflorescences from each 10 trees (replicates) germinate on agar environment described by (Albert, 1930). After 3 hours and then 24 hours later as follows.

Germination percentage = number of pollen germinated / total number of pills vaccine \times 100

Fruit set

Fruit set was identified five branch from each 10 trees (replicates) and flowers has accounted then after flowering stage by two weeks the fruit number was taken and calculated the proportion of the fruit set.

Proportion of the Fruit set = number of fruit set/ number of flowers \times 100

Fruiting

It was followed up fruits growth by taking 10 fruits of every tree of the studied trees and then every 15 days after the fruit set by 4 weeks until full ripening has been estimated weight of the fruit and seed weight was calculated from the ratio of pulp for each category are as follows, It assesses the degree of maturity has been through three stages: at the beginning of the coloring of the fruits of up to 25%, 50% and 75%, and the samples it have taken from each stage. The fruit weight, stone

weight and pulp weight were expressed in grams (g) by measuring with a digital balance, the pulp and stone ratio was calculated by dividing the pulp weight with corresponding stone weight. A sample of 100 fruits was used to measure the fruit weight and the pulp as well as stone weight which was measured by using 10 randomly selected fruits from each replication. To measure the fruit volume, 100 fruits were submerged in 500 mL of water contained in a graduated one litre measuring cylinder (Fortuna, Germany) and the volume was recorded as the volume of displaced water in cm³.

The intensity of the fruit = fruit weight / size of the fruit

Pulp weight = weight of the fruit - the seed weight

Pulp ratio = weight of pulp / fruit weight \times 100

Fruit length and width

The fruit length and width of 100 fruits per replication randomly selected fruits were measured in millimetres (mm) by using a digital calliper and the average value was calculated.

Shaped fruit = fruit length / width of the fruit.

Olive oil content and moisture (%) in the fruit

Olive fruit (composite sample of 1.5 to 2 Kg) were harvested on the selected days

Olive oil content in fresh fruit was determined by following the method described by (Avidan *et al.*, 1999) with some modifications. Olive fruit paste (10g) was taken in each replication after crushing the olive fruit. The content was dried in an oven at 80°C for 24 h and the dry weight of each replicate was recorded for moisture percentage.

Fruit moisture = wet weight of the sample - dry sample weight

Oil dry weight basis = weight of oil extracted / weight ratio of the sample (10 grams) \times 100.

Fruit dry matter (%) = weight of the dried fruit x 100/weight of the fresh fruit sample.

Oil yield = weight of the tree crop / $100 \times$ oil content of fruits wet (Avidan *et al.*, 1999).

The weight of the tree crop

It has been estimated for each tree crop, as the weight of the crop was 10 trees (replicates) for each cultivar where they were harvesting manually according to the method used in the harvesting of agricultural companies in the region.

Statistical design

Statistical analysis has been implemented using a complete design random number ten replications of five cultivars of olive trees, and has been compared to averages less significant difference in the abstract. 0.05, (Steel and Torrie, 1980) were analyzed the results using the statistical SAS software (SAS Institute (1985)).

RESULTS AND DISCUSSION

Flowering

The results showed in Figure (1) that the beginning of flowering vary between cultivars and seasons where was in all studied cultivars restricted from April 2 until April 15 in the first season, 2004, and April 16 until May 4 for the second season, 2005 and this result consistent with (Griggs et al., 1975; Fouad et al., 1992 a; Hassan, 1996) that the flowering time in a Changing olive trees by cultivar and climatic conditions because temperatures for spring so that if the cold and wet spring delayed the full flowering to the first of June and in If there are high temperatures in April and May, which full bloom completed in the first of May . The first flowering was in Manzanilla on 2th to 4th of April in, 2004, and was the last cv. is Picual in May 2 to 4 in 2005, and these results are consistent with what was said (Hassan, 1996; Ghieth, 2003) about cv. Manzanilla which begin of flowering and cv. Picual is most recently, it also found that the differences between the cultivars and seasons, and the number of flowers in inflorence in five cultivars in the seasons between 12.42 - 9.62 Flower was the largest average number of flowers in inflorence in cv. Sourani 12.42 and was the lowest cv. Nabali 9.62 flower for two seasons and these results agreed with result of found (Griggs et al., 1975; Hassan, 1980; Hassan, 1996; Martin, 1990; Martin, 1994) where it was stated that the average number of flowers in the inflorescence ranges between 12-18 flower varies by cultivar. Furthermore, the results showed in Figure (2) sex ratio differs for percentage of perfect flower morally between studied cultivars ranged between 65.95-24.21% and the highest was in cv.Nabali 65.95 - 61.06% and lowest was in cv. Manzanilla 24.21 - 25.01% and that for two seasons from 2004 to 2005 m, respectively, These findings are consistent with (Fouad et al., 1992 a; Eassa, 1993; Ghieth, 2003) thoughtful in 35 cultivars from 14.6% to 80.2%.

Fruit set

Results showed in Figure (3) significant differences in the studied cultivars in the proportion of fruit set with the highest results in cv. Sourani 6.59 - 7.5% and the lowest cv. Manzanilla 5.10 - 5.53%, and that for two seasons 2004 to 2005 respectively, and these findings are consistent with what (Hassan, 1980; Androulakis and Loupassaki, 1990) where found that the fruit set for the cultivars studied ranged between 5.54 - 10.26% and 4.98 6.4% respectively.

Fruit growth development

The results showed in Figure (4) the fruits of the two seasons growth rate by measuring the weight of the fruit from the beginning of the fourth week after the fruit set (WAFS) and it was earlier in 2004 season by two weeks than 2005, and growing season was 24 weeks for all cultivars from the fruit set until full maturity, except cv. Picual spans 26 weeks, Moreover, the most important period of growth than other was from mid-May to mid-July and these results are consistent with what was said (Hussein, 1999b). However, cv. Manzanilla was highest value of the weight of the fruit in the three stages of maturity of 5.23 g and the lowest was cv. Sourani 3.2 gm as range for 2004 and 2005. These result consistent with (Eassa, 1993; Lababidi, 1991; Hussein, 1999b).

Table 1. Begging of flowering date of some introduced olive cultivars in Aljouf-region in 2004-2005

Begging of flowering date				
CULTIVAR	2004	2005		
Manzanilla	2-4 April	16-17 April		
K18	6-8 April	21-23 April		
Sourani	10-11 April	25-27 April		
Nabali	10-11 April	25-27 April		
Picual	14- 15 April	2-4 May		

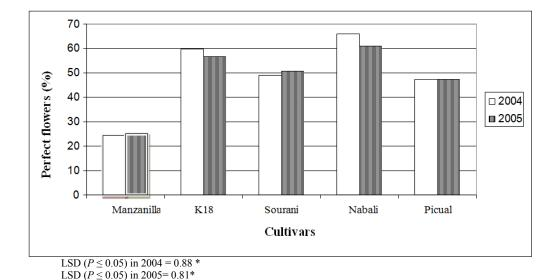


Fig.1. Perfect flower of some introduced olive cultivars in Aljouf region in 2004-2005

Table 2. Fruit set of some introduced olive cultivars in Aljouf region in 2004-2005

Cultivars		Fruit set %	
	2004	2005	
Manzanilla	5.10	5.53	
K18	6.56	6.04	
Sourani	6.59	7.5	
Nabali	5.60	5.83	
Picual	6.52	4.94	
LSD ($P \le 0.05$)	(0.15 0.18	

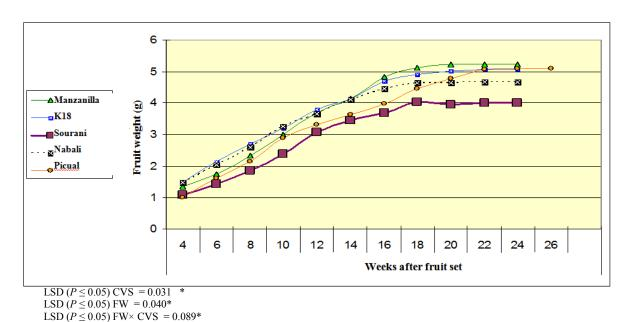


Fig. 2. Fruit growth as weight of some introduced olive cultivars in Aljouf region in 2004-2005

Yield weight per tree (kg) Cultivars 2004 2005 Manzanilla 37 97 22.72 38.14 20.88 K18 Sourani 28.34 17.82 13.18 Napali 35.66 89.86 36.82 Picual LSD ($P \le 0.05$) 2.82 3.21

Table 3. Tree yield some introduced olive cultivars in Aljouf region in 2004-2005

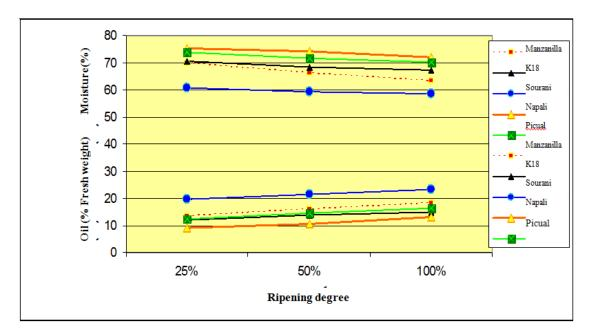


Fig.3. Moisture and olive oil content in fresh fruit weight of some introduced olive cultivars in Aljouf region in 2004-2005

The fruit pulp has been increased with the progress of the age of the and the highest average of pulp percentage was in cv. Manzanilla and cv. k18 for all periods, amounting to 82.15% of the average two seasons however, cv. Sourani has lowest average of fruit pulp 80.35% for two seasons. Moreover, the highest values of the average of last three stages of maturity cv. Manzanilla rose to 87.57% and the lowest in cv. Sourani 84.32% for two seasons 2004 and 2005 m respectively, and these results largely in line with what (Fouad *et al.*, 1992b) found of the average the proportion of pulp in all studied cultivars 84.8%.

Oil content of fruit

The results showed in Figure (5) Olive oil content (% fresh basis) between the stages of the three maturity where the results showed that the percentage of oil increases with fruit ripening in the three phases of the study where excelled last stage (coloring 100%) of the highest values the percentage of oil as the average proportion of oil for two seasons, 17.22%, and lowest with (Coloring 25%) and the average oil content of the seasons is 13.52%, and this was confirmed by (Fouad et al., 1992 b; Hussein et al., 1999) that the percentage of oil content in the fruit growing with the development of fruit growing and has a range upon the arrival of the fruit to the stage of black color (coloring 100%) and the highest value for two seasons in a cv. Sourani third stage 23.46% and the lowest value was in cv. Nabali in the first stage of amounted 9%. Furthermore, Olive oil content (% dry basis) was no differences apparent between seasons and the highest average was in Sourani third stage 56.49% and the lowest value in the cv. Nabali 37.07% and consistent this results in varying cultivars by oil dry weight

of the fruits with what found many researchers (Shahein et al., 1982; Fouad et al., 1992 b; Ghieth, 2003).

Fruit moisture percentage

The results shows in Figure (5) fruit moisture percentage observed the differences between the cultivars and between the stages of the three maturity and there is no differences apparent between seasons where the moisture is gradually decreased with the increase in fruit ripening, where given the first phase (Coloring 25%), the highest value the fruit moisture for two seasons 70.01%, and lowest final stage (coloring 100%) was 66.06% for two seasons and was the highest value recorded in the cv. Nabali in first phase of 76.19% and the lowest value in the cv. Sourani in third stage 58.34% and these results agreed with result of (Fouad *et al.*, 1992 b; El-Mahdy and Rashwan, 1997; Ghieth, 2003).

Yield per tree

The results showed in Figure (6) the olive fruit yield per tree in the two seasons 2004 and 2005. And was 2004 the highest value and was cv. Picual the highest value yield of the tree 89.86 kg in 2004 and 36.82 kg in 2005, and was the lowest value in the cv. Sourani, 28.34 kg in 2004 and 17.82 kg in 2005. And these result consist with of (Abdel Aziz *et al.*, 1982; Ghieth, 2003). Also, many researchers (Shahein *et al.*, 1982; Sari and Fadi, 1977) found differences in weight between the tree crop cultivars and between seasons.

Conclusion

This study show that the cultivars differed among themselves in a lot of floral traits and fruiting and was a cv. Picual is an outstanding first of crop quantity (fruits, oil) for the tree with the qualities of a good fruits and extraction of oil. However, the cv. Manzanila was the best fruit characters which excellent for dual-purpose, Also cv. Sourani was the best varieties by the oil percentage in the fruit so it is advisable to these three varieties of superiority over the rest of the cultivars, it can also take advantage of the cv. k18 and cv. Nabali as table olive cultivars.

Acknowledgements

Alowaiesh, is grateful thank the King Saud University (KSU) for financial support of this study. We are thankful to Al-Jouf Agricultural Development Company in Bosita providing olive trees and fruit for all the experiments. We are thankful to Mr. Abdulsalam Othman technical support for laboratory analysis.

REFERENCES

- Abdel Aziz, E., Kalhlil, A. & El-Sherief, A. 1982. Evaluation of some olive grown at Giza Agri. Researsh Review, 3, 45-56.
- Albert, D.W. 1930. Viability of pollen and receptivity of pistillate flowers. *Date Growers Inst. Rpt.* 7:5-7.
- Androulakis, I. I. & Loupassaki, M. H. 1990. Studies on the self fertility of some olive cultivars in the area of Crete. *Acta Horticultural*, 286,159-162.
- Avidan, B., Ogrodovitch, A. & Lavee, S. 1999. A reliable and rapid shaking extraction system for determination of the oil content in olive fruit. *Acta. Hortic*, 474, 653-658.
- Besnard, G., Khadari, B., Villemur P. & Berville, A. 2000. Cytoplasmic male sterility in the olive (*Olea europaea* L.). *Thero. Appl. Genet*, 100,1018-1024.
- Cuevas, J. & Rallo, L. 1990. Response to cross pollination in olive tree with different levels of flowering. *Acta Hort*, 286: 179-182.
- Eassa, K. B. 1993. Effect of cross pollination on fruting of some olive cultivars. M .SC. Thesis, fac. of Agric. Moshtohor, Zagazig univ, Egypt.
- El-Mahdy, T. K. & Rashwan, M. 1997. Comparative studies on fruit quality oil content and fatty acid composition as influenced by the harvest stage in some olive cultivars. *J. Agric. Sci. Mansoura Univ*, 22, 4585-4597.
- EL-Wakil, H. E., Khaled, A. S., Harhash, M. M. & Aly, E. S. 2000. Identification of some olive cultivars by isozyme analysis and fruit properties. *Adv. Agric. Res*, 5, 1131-1148.
- EL-Wakil, H. E., Khaled, A. S., Harhash, M. M. Aly, E. S. 2001. Cytogenetical study on self-sterility in olive (*Olea europaea*, L.). J. *Adv. Agric. Res*, 6, 551-559.
- Fouad, M. M., Kilany, O. A & El- Said, M. E. 1992a. Comparative studies on flowering, fruit set, and yield of some olive cultivars under Giza conditions. *Egypt. J. Appl. Sci*, 7, 630-644.
- Fouad, M. M., Kilany, O. A. & El- Said, M. E. 1992b. Comparative studies on fruit characters of some olive cultivars under Giza condition. *Egypt. J. Appl. Sci*, 7, 644 656
- Ghieth, W. M. 2003. Evaluation of some imported olive cultivars in north sinai. M. Sc. *Thesis*, *Fac. Envi Agric Sci.* Suez Canal Univ., Egypt.

- Griggs W. H., Hartmann, H. T., Bradley, M. V., Iwaki, B. T., & Whisler, J. E. 1975. Olive pollination in California. Califorina Agric. Exp. Sta. Bull., 869.
- Hassan, L. H. O. 1980. Evaluation of some olive cultivars in middle Egypt. M. Sc Thesis Fac of Agric. Al-Azhar Univ. Egypt.
- Hassan, S. A. H. 1996. Studies on floral biology , pollination and fruiting in some olive cultivars. M. Sc. *Thesis*, *Fac. Agric.*, *Cairo Univ.*, Egypt.
- Hassan, S. A. H. 2000. Morphological and physiological studies on flowering, pollination and fruiting of picual olive trees. Ph. D. *Thesis, Fac. Agric., Cairo Univ.*, Egypt.
- Hussein, I. A., & Sakar, R. A., & Ashoush, E. B. (1999). Morphological and productive characteristics of some olive cultivars under the condition of South Sinai. Zagazig J. Agric. Res, 6, 637-688.
- Hussein, I.A. 1999b. Vegetative and reproductive characteristics of new introduced olive cultivars to North Sinai. Third Conference of Farm Irrigation and Agroclimatology. January, 2, 28-30.
- Lababidi, M. W. 1991. The floral biology of the olive cultivar zaity. Thesis (M. Sc. In Agronomy). Faculty of Agriculture Aleppo univ. 134 p. Agrindex, vol, XVII, N°. 5.
- Laz, S. I. 1993. Studies on alternate bearing in olives, Ph. D. Thesis Fac. Agric . Cairo Univ., Egypt.
- Maracchi, G., Pittalis, F. & Sillari, B. 1994. Olive production & Metrological Factors: A Preliminary Study Olivae, 52, 30 73.
- Marco, L., Giovannini, D., Marra F., and Viglanisi G. 1990. Reproduction and vegetative behavior of four table olive cultivars. *Acta Hort*, 286, 187-190.
- Martin, G. C. 1994. Botany of the olive. In "Olive production Manual", University of California, Division of Agriculture and Natural Resources, publication. 3353, 19-21.
- Martin, G.C. 1990. Olive flower and fruit pollination dynamics. Acta Hort, 286, 141-153.
- Rallo, L., Cevas, J. and H. F. Rapoprt 1990. Fruit set pattern in self and open pollinated olive cultivars. *Acta Hort.*, 286, 219-222.
- Sari, S. & Fadi, M. 1977. Evaluation of some newly introduced olive cultivars. II-Preliminary studies on flowering and fruiting. Desert Institute, Egypt, Bull. 27, 505-515
- SAS Institute (1985). SAS/TAT guide for personal computers, version 6.02(ed) SAS Institute, Inc., Cary, N.C.
- Shahein, A. H., Rokba, A. M., Eissa, M. M., Zahran, M. H., & Elman, A. A. 1982. Fruit trees collection farm in King Maruit. Agrobiological characteristics and evalution of 22 olive cultivars introduced from Italy. Ain Shams Univ. Fac. Of Agric.; Egypt., Res. Bull. No. 2107.
- Steel, R. G. D. & Torrie, J. H. 1980. Principles and procedures of statistics. McGrow-Hill book company, New York, USA, PP.328.
- Trigui, A. 1996. Improving the quantity and quality of olive production in Tunisia. Unavoidable need and outlook for olive Identification and breeding. Olivae /N, 61, 34 40.